

Eureka Group Holdings Ltd ABN 15 097 241 159 21 Meron Street Southport QLD 4215 PO Box 4231, Robina Town Centre 4230 Phone: 07 5568 0205 Fax: 07 5568 0206 Email: info@eurekagroupholdings.com.au

For immediate release to the market Eureka Group Holdings Limited ASX Code EGH 7 March 2017

#### **Amended Investor Presentation**

The Investor Presentation released to the ASX yesterday contained an error on slide 12. Please find attached the updated Investor Presentation.

For further information contact Robin Levison (Chairman) on 07 5568 0205

# Eureka Group Holdings Limited **Investor Presentation**

March 2017

OF DEFS



## **Overview of Eureka Group**

- Eureka aims to provide the highest level of low cost rental accommodation and associated care to independent retirees who are either completely or primarily reliant on the Australian Government Pension and Rent Assistance
  - > In Australia 77% of single people (over age 65) rely on pensions as their primary source of income

Through 2014 to 2015, retirement villages accounted for 18% of the A\$17bn revenue spent on aged care accommodation

Eureka sources almost all of its revenue indirectly from the Federal Government with rent and associated weekly costs coinciding with the social security and rental assistance payments

As of March 2017, Eureka has 35 villages under management with a total of 2,069 units owned and/or managed





Source: Third party source



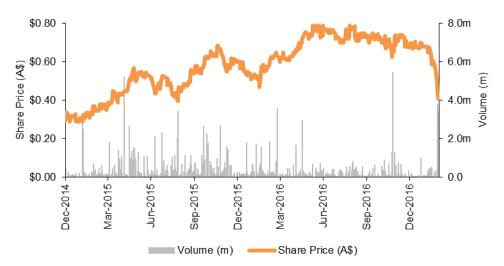
## **Capital Structure<sup>1</sup>**

	Share Price	A\$0.425
	Shares Outstanding (m)	231.0
(15)	Market Capitalisation	A\$98.2M
9 S M	Cash (31-Dec-16)	A\$9.3M
	Debt (30-Jun-16)	A\$51.4M

## **Directors & Senior Management**

	Directors & Senior Management		
For perso	Robin Levison	Non-Executive Chairman	
	Lachlan McIntosh	Non-Executive Director	
	Nirmal Hansra	Non-Executive Director	
	Jeff Weigh	Chief Executive Officer	
	Oliver Schweizer	Company Secretary	
	Ryan Maddock	Chief Financial Officer	

#### **Share Price Performance**



National Nominees Limited	15.57%
JP Morgan Nominees Australia Limited	12.59%
HSBC Custody Nominees (Australia) Limited	6.15%
Robin Levison	5.51%
BNP Paribas Noms Pty Ltd <drp></drp>	5.42%
Lachlan McIntosh	5.16%
Citicorp Nominees Pty Limited	4.32%
Nirmal Hansra	0.35%
Jeff Weigh	0.13%



3

# Market Primer: The Australian Retirement Industry

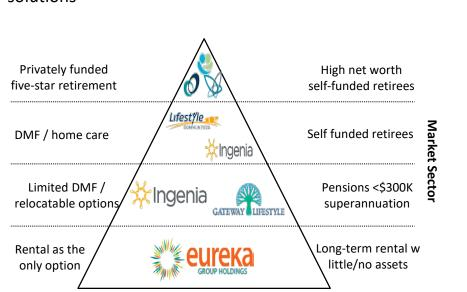
- Eureka's model caters to the 65+ year olds whose primary source of income is the full aged pension and requires no upfront capital
  - > 77% of single people (over age 65) rely on pensions as their primary source of income

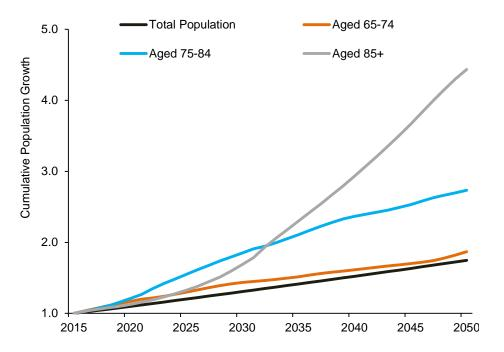
## High Demand for Affordable Rental Solutions

- Recent trends have seen service providers move to the DMF and MHE models, significantly reducing the amount of affordable housing available in the market
- Has driven high demand and placed greater importance on Eureka to continue providing affordable rental solutions

## **Ageing Australian Population**

- The ABS forecasts the number of Australians aged over 65 will increase from 3.6 million today to 4.2 million in 2020
- Will increase to 8.8 million by 2050





Source: Third party research

SONAI

Retirement Solutio

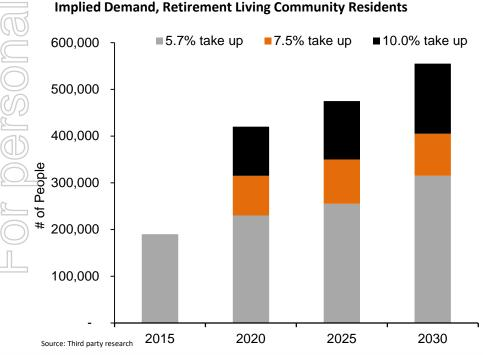


## Market Primer: The Australian Retirement Industry (cont'd)

Through 2014 to 2015, retirement villages accounted for 18% of the A\$17bn revenue spent
 on aged care accommodation

#### Low Penetration of Retirement Living in Australia

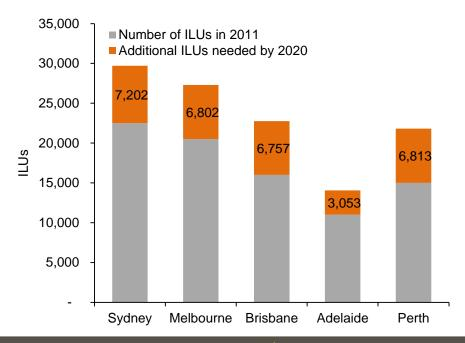
• According to the ABS, less than 6% of Australians reside in retirement villages, compared to 12% of seniors in the U.S.



#### **Growth in Demand Anticipated Across Cities**

• Knight Frank estimates 31,035 new independent living units will be required across Australia's cities by 2020 in order to meet expected consumer demand

#### **Demand for Retirement Living By City**





5

The Eureka business model has three key business units:

## Real Estate Acquisition Team – The key to our Growth Strategy

Searches regional Australia for low cost retirement villages or assets suitable for repurposing to low cost rental retirement accommodation

- Infrastructure and Asset Management Team The key to our Financial Strategy
  Concentrates on filling those assets with suitable residents and providing food and associated support services including those from the Blue Care partnership
- Property Management, Finance and Compliance Team The key to our Cost Savings and Performance Strategy

Ensures all rents and other associated payments are collected, all local, state and federal regulations are complied with and all ASX, ATO and other report requirements are met and are creating significant shared back office services economies of scale



Eureka appointed Mr Jeff Weigh as the group's Chief Executive Officer (CEO) in early February 2017. The Board is confident Mr Weigh has the specific skills, vision and enthusiasm to continue Eureka's next level growth pathway.

Mr Weigh brings the following experience to Eureka:

- Over 15 years experience in heading growth-oriented property operations with a proven track record of successfully building and growing profitable enterprises.
- CEO of South Bank Corporation for four years until September 2016. During his tenure, Mr Weigh planned and implemented several key restructuring and operational initiatives which more than doubled the Corporations' EBITDA, significantly increased cash reserves and reduced debt from \$35 million to \$nil.
- Queensland Operations Manager of I-Med, part of the DCA Group Ltd that became an ASX 200 company specialising in medical imaging and aged care.
  - 10 years as Managing Director of Fortland Hotels and Resorts, which managed 3 to 4 star regional hotels and eco-lodges and which were ultimately sold to Accor Asia Pacific.
  - Mr Weigh is also currently a Non-Executive Director of the Port of Brisbane Pty Ltd.

In early February 2017 Mr Greg Rekers and Mr Kerry Potter resigned as Executive Directors.



# Key Operational Highlights

**Geographical Distribution of Villages** 



Eureka's "Buy & Build" strategy succeeding with a further 200 low-cost rental accommodation assets identified and preliminary due diligence completed



Eureka has grown over significantly the last three years, with owned properties increasing 91% year-over-year in FY2016

200 low-cost rental accommodation assets identified and preliminary due diligence completed

During 6 months to 31 December 2016 Eureka only acquired 2 villages due to multiple due diligence failures

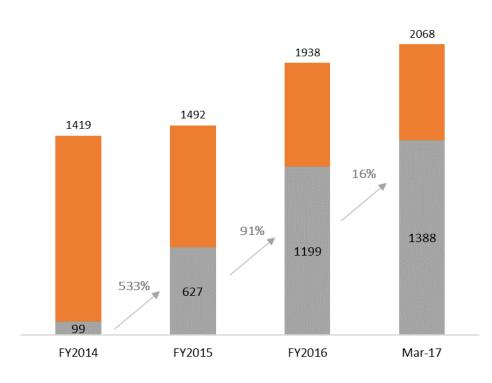
Targeting a further 8-12 acquisitions in the next 12 months, with 4-6 villages to be acquired by June 30, 2017

#### **Units Owned/Managed**



Owned

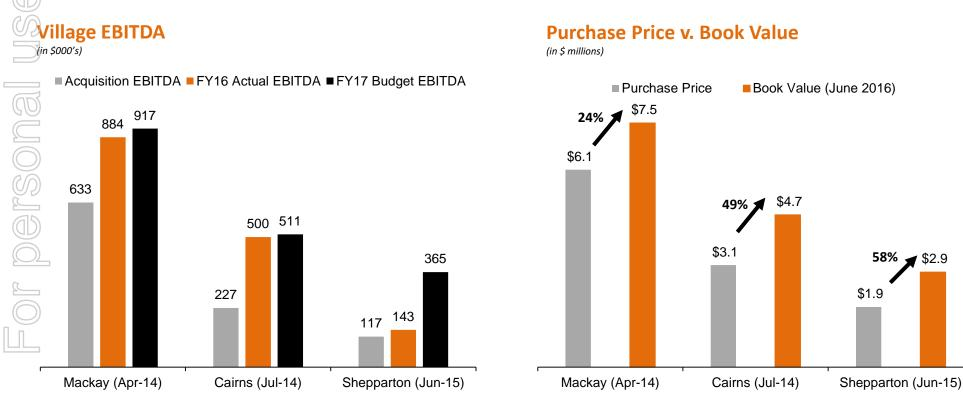
Managed





# Eureka's Ability to Improve Village Performance Post-Acquisition

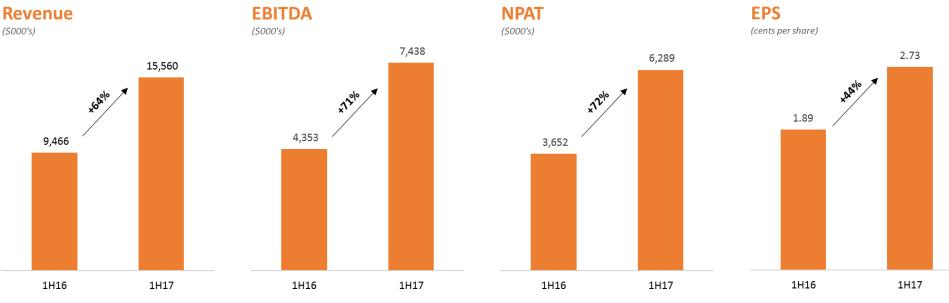
- Historically earnings for all villages have increased since acquisition by Eureka
  - Operating efficiencies and economies of scale benefits to continue to drive improved earnings
    - Focus on increased rental rates, occupancy and back office consolidation creating cost savings and margin growth





## Key Financial Highlights – 31 December 2016

- Revenue, EBITDA and NPAT have continued to increase as a result of village acquisitions completed during the period
- Cost control focus and scale benefits have flowed through to margins and bottom line results
- Strong balance sheet net assets of \$75.1 million, up 16%
- Investment property book value of \$99.6 million, up 15%
  - \$10 million invested for 2 village acquisitions settled plus other associated assets and village improvements during the period

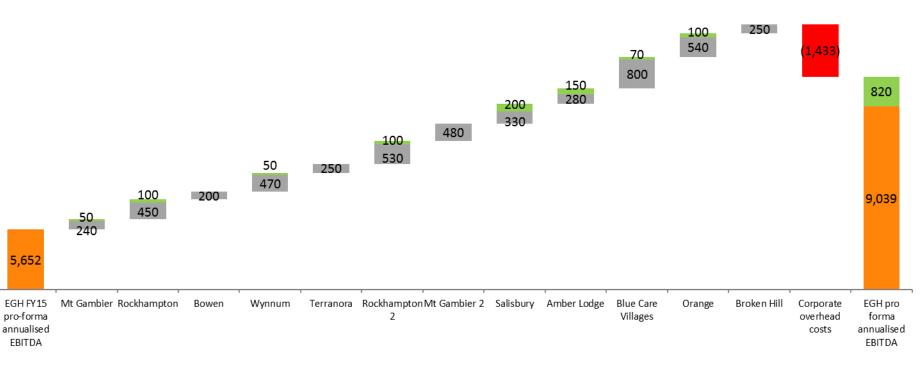






 The fourteen village acquisitions announced since 1 July 2015 are expected to contribute an additional \$4.21 million to Eureka's EBITDA on an annualised basis

# Pro Forma Annualised EBITDA



#### Notes

- 1. Terranora village EBITDA adjusted to reflect long term earnings from management rights following sale of the units in 2017
- 2. EBITDA for Mt Gambier, Salisbury and Amber Lodge adjusted to account for higher village operating costs
- 3. Additional amounts shown in green are subject to improved occupancy and cost control



## **Acquisition Growth**

Acquired 26 villages in last 30 months and is targeting a further 8-12 low-cost accommodation asset acquisitions in the next 12 months

## **Organic Growth**

Development on existing owned village sites will allow Eureka to develop more than 350 additional units existing village land including Couran Cove (7 villages equivalent); also opportunity to develop at least 150 purpose-built retirement units at Terranora

## **Margin Growth**

Increased rental rates, occupancy and back office economies of scale

## Services/Care Growth

Now offers government funded in-home care packages to residents that will make the villages initially more attractive, keep residents longer, and accordingly increase profitability



Many of Eureka's villages have excess land which provides the opportunity for further unit development:

- Royal Terranora Resort 150 unit 'next generation' retirement village
- Couran Cove 120 units

Existing owned villages – 350 units

This land provides Eureka with an organic growth opportunity for up to a total of additional 620 units.

## Select Case Study – Royal Terranora Resort

## **Terranora Village Redevelopment**



#### Acquired in December 2015 for \$7M, the planned re-development will include:

- Sale of 80 existing rental units, delivering \$14M in net cash
- 80 units re-engineered to 60 large apartments
- 27 contracts in place to a gross value of approximately \$8 million
- Strata Title approval due in next few weeks
- Settlement and cash proceeds receipt thereafter and before June 30 2017
- Retention of management rights for the 60 apartments sold, adding an expected \$250,000 annually to EBITDA
- Sale of 3.5 hectares of vacant land, generating \$4M net cash
- Future reinvestment of \$10M from excess cash to build a 'next generation' village on remaining 2.5 hectares of vacant land – expected for 2018



## Improving Performance – Broken Hill

## Shorty O'Neil Village



#### Acquired the 42-unit village in August 2016 for \$1.05 million

- Includes a community centre, separate office building and large commercial kitchen
- On acquisition Village acquired on "Vacant Possession" terms (i.e. completely empty of residents)
- Village now 100% occupied
- Waiting list due to effective advertising campaign
- Eureka achieving > 20% unlevered EBITDA return



Income Statement

		Change		F	Revenue, EBITDA and NPAT have continued	
(in \$000's, except per share amounts)	1H16	1H17	\$	%		o increase as a result of village acquisitions completed during the period
Total Revenue	9,466	15,560	6,094	64%		
Operating Expenses	(5,113)	(8,122)	(3,009)	59%		Cost control focus and scale benefits have
EBITDA	4,353	7,438	3,085	71%	•	flowed through to margins and bottom line results
Depreciation & Amortisation	(128)	(125)	3	-2%		
<b>PEBIT</b>	4,225	7,313	3,088	73%		Finance costs have increased as a result of total borrowings which have been used to
Finance Costs	(573)	(1,024)	(451)	79%		fund village acquisitions
Profits before Income Tax	3,652	6,289	2,637	72%		
Income Tax	-	-		n/a	*	Nil tax expense as Eureka continues to utilise carried forward tax losses
Net Profit	3,652	6,289	2,637	72%		
<u> </u>						
Basic EPS	1.89	2.73	1	44%	<b>←</b> S	trong revenue to cash flow conversion rate
Diluted EPS	1.89	2.73	1	44%		-



# **Balance Sheet** For personal use only

D	30-Jun-16	31-Dec-16
Assets		
Cash & cash equivalents	6,841	9,318
Trade and other receivables	3,434	1,713
Inventories	6,300	7,106
Other assets - current	819	755
Loans receivable - current	66	78
Loans receivable - non-current	539	513
Other receivables	-	992
Other assets - non-current	-	3,000
Investment property	86,472	99,589
PP&E	1,232	1,736
Intangible assets	5,620	5,619
Total Assets	111,323	130,419
Liabilities		
Trade and other payables	3,688	3,605
Other financial liabilities	42,516	51,357
Provisions	185	317
Total Liabilities	46,389	55,279
Net Assets	64,934	75,140
Equity		
Share capital	90,860	94,777
Accumulated losses	(25,926)	(19,637)
Net Profit	64,934	75,140

- Healthy balance sheet to pursue an continued growth strategy.
- Improved working capital from \$8.5m at 30 June 2016 to \$12.9m at 31 December 2016.
- Significant increase in investment property as a result of 2 village acquisitions settled during the period plus revaluations.
- Management rights carrying value on balance sheet at cost less amortisation.
- Value of tax losses not yet recognised on balance sheet.



#### NO responsibility for contents of Presentation

To the maximum extent permitted by law, Eureka Group Holdings Limited (ABN 15 097 241 159). its officers, advisers and representatives:

- make no representation, warranty or undertaking, and accept no responsibility or liability, express or implied, as to the adequacy, accuracy, completeness or reasonableness of this Presentation or any other written or verbal communication transmitted or made available to any recipient; and
- accept no responsibility for any errors in, or omissions from, this Presentation whether arising out of negligence or otherwise.

The information in this presentation is for use by recipients who are Australian Financial Services Licensees or persons to whom an offer of securities does not require disclosure under Part 6D.2 of the Corporations Act only.

#### Accuracy of projections and forecasts

• This Presentation includes certain statements, opinions, estimates, projections and forward looking statements with respect to the expected future performance of Eureka Group Holdings Limited. These statements are based on, and are made subject to, certain assumptions which may not prove to be correct or appropriate. Actual results may be materially affected by changes in economic and other circumstances which may be beyond the control of Eureka Group Holdings Limited. Except to the extent implied by law, no representations or warranties are made by Eureka Group Holdings Limited, its officers, advisers or representatives as to the validity, certainty or completeness of any of the assumptions or the accuracy or completeness of the forward looking statements or that any such statement should or will be achieved. The forward looking statements should not be relied on as an indication of future value or for any other purpose.

#### No offer to sell or invitation to buy

- This Presentation does not, and should not be considered to, constitute or form part of any offer to sell, or solicitation of an offer to buy any shares in Eureka Group Holdings Limited, and no part of this Presentation forms the basis of any contract or commitment whatsoever with any person. This Presentation does not constitute an offer or solicitation in any jurisdiction in which such offer or solicitation is not permitted under applicable law. Distribution of this Presentation in or from certain jurisdictions may be restricted or prohibited by law. Recipients must inform themselves of and comply with all restrictions or prohibitions in such jurisdictions. Neither Eureka Group Holdings Limited, its officers, advisers or representatives accept any liability to any person in relation to the distribution or possession of this Presentation from or in any jurisdiction.
  - Any advice in this Presentation is general advice. This advice has been prepared without taking into account the objectives, financial situation and needs of the recipients of this Presentation. For that reason, recipients should consider the appropriateness of the advice having regard to their own objectives, financial situation and needs and, if necessary, seek appropriate independent legal, financial and other professional advice.

Contact Information: Robin Levison

Phone: +617 5568 0205 Email: robin.levison@eurekagroupholdings.com.au

